

Quality hot water is on tap 24/7 with the FilterFlow range of water boilers.

Easy to use and cheap to run, the reliable FilterFlow range of water boilers offer high output from a minimal footprint.

Whatever your output requirements, you'll find a boiler to cater to your needs. FilterFlow boilers are connected to the main water supply, meaning there's always a steady supply of piping hot water.

Do your employees have to wait in a queue to make a cup of tea at break times? Do you sometimes struggle to deal with a rush of customers asking for teas and coffees all at once? With FilterFlow, these scenarios cease to be a problem.

Ideally suited for...

FilterFlow boilers can provide solutions for a variety of applications where a steady flow of high quality hot water is a must. Places such as:



Offices and staff rooms

Break times can be busy times in offices. Especially when everyone wants a cup of tea at the same time. The FilterFlow water boilers efficiently provide hot water on tap, making the whole process much quicker.



Cafes

Do you often get that moment when there's a rush of customers descending on your cafe at the same time, all in the mood for a relaxing cup of tea or coffee? Serve them quickly and efficiently with the FilterFlow water boiler range.

A reliable supply of quality filtered hot water whenever you need it. There's no need to wait with the FilterFlow range.

Benefits at a glance

- High quality boiling water 24/7
- High output from narrow footprint
- Easy to use
- Cheap to run
- Connected to the mains water supply



NEW!

Wall Mounted **Automatic Water Boilers**

The M3F, M5F and M7F provide a robust, British-engineered quality water boiler with a range of features at a competitive price!

- Available in 3, 5 and 7.5-litre sizes
- Connected to mains water supply to deliver instant, continuous, high-quality boiling water
- · Wall mounted, compact design
- Easy installation UK 3 pin plug and three screws
- Built-in water filtration system, complete with FilterFlow's popular high-volume easy to change cartridge
- Adjustable water temperature from 70°C 96°C
- Precise electronic temperature control system
- LCD information panel
- Enhanced multi-level diagnostics
- · Easy clean stainless steel finish





4	Manual fill wall mounted automatic water boilers							
MODEL	PRICE	Н	W	D	RAPID DRAW OFF	OUTPUT PER HOUR	POWER	WT
M3F	£490	398	300	203	3.5L	28	3kW	12.1
M5F	£498	448	340	203	5.5L	28	3kW	15.1
M7F	£530	563	340	203	8L	28	3kW	19.4



	MODEL PRICE		DESCRIPTION		
ı	S FC04	£41	Filter Cartridge		
ı	S DP10	£14	Descaler powder		
ı	A DR94	£165	Drip tray - M3F		
ı	A DR95	£165	Drip tray - M5F and M7F		
Į	A DIGG	2103	Drip tray Troi and Tri		







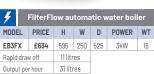


FilterFlow Automatic Water Boilers (Tap Dispense)

- High quality boiling water on tap 24 hours a day
- Built-in water filtration system
- High volume, easy change FilterFlow cartridge
- · Large, colour touchscreen display
- Narrow 250mm footprint
- Eco setting reduces the volume of boiling water by 50%
- Intelligent predictive eco setting learns usage patterns and adjusts water volume
- 7-day timer
- Adjustable water temperature from 70°C 98°C
- Enhanced diagnostics
- Self descale programme to reduce the build-up of scale
- Twin tap version ideal for the busiest periods









FilterFlow automatic water boiler						
MODEL	PRICE	Н	W	D	POWER	WT
*EB4FX	£768	596	250	525	4.5kW	15
Rapid draw off		11 litres				
Output per hour		45 litres				



FilterFlow automatic water boiler							
MODEL	PRICE	Н	W	D	POWER	WT	
*EB6FX	£830	685	250	525	6kW	19	
Rapid draw off		18 litres					
Output per hour		60 litres					

Wall mounting kits

MODEL	PRICE	DESCRIPTION		
A BR55	£59	For models EB3FX and EB4FX		
A BR56	£65	For models EB6FX and EB6TFX		



#	FilterFlow automatic water boiler (twin tap)					
MODEL	PRICE	Н	W	D	POWER	WT
*EB6TFX	£897	685	250	525	6kW	19
Rapid draw off		18 litres				
Output per hour		60 litres				

Replacement filter cartridge and descaler (spare parts)


М	MODEL PRICE		DESCRIPTION		
	FC04	£41	Filter Cartridge		
S	DP10	£14	Descaler powder		

FilterFlow Automatic Water Boiler (Push-Button)

- Convenient push button operation
- Ideal for front of house and self service operations
- Lockable mode prevents water being dispensed without the input of a PIN code – perfect for schools, prisons, care homes and settings with vulnerable individuals
- Plus all the features of the EB3FX


FilterFlow Twin Temperature Automatic Water Boiler (Tap Dispense)

- Tanks can be set to different temperatures ideal for brewing black teas at 98°C and green teas at 71°C
- High quality boiling water on tap 24 hours a day
- Large colour touchscreen display
- Built-in water filtration system improves water quality and reduces scale build-up
- High volume, easy change FilterFlow cartridge
- Narrow 250mm footprint
- 7-day timer
- Adjustable water temperature from 70°C 98°C, ideal for all types of beverage
- Enhanced diagnostics
- Self descale programme to reduce the build-up of scale



М	ODEL	PRICE	DESCRIPTION
Α	BR55	£59	Wall mounting kit
S	FC04	£41	Filter Cartridge
S	DP10	£14	Descaler powder





MODEL		PRICE	DESCRIPTION		
A	BR55	£59	Wall mounting kit		
S	FC04	£41	Filter Cartridge		
s	DP10	£14	Descaler powder		







FilterFlow Combined Water Boiler and Chiller (Tap Dispense)

- Filtered chilled and hot water on tap 24 hours a day
- Space saving and economic no need for a separate boiler and chiller
- Built-in water filtration system
- High volume, easy change FilterFlow cartridge
- · Large, colour touchscreen display
- Narrow 250mm footprint
- Adjustable water temperature from 70°C 98°C
- Enhanced diagnostics
- Self descale programme to reduce the build-up of scale
- 50mm minimum clearance either side recommended for airflow







• Compact and wall mounted design

• Integral user changeable filter

scale buid-up

M	ODEL	PRICE	DESCRIPTION
A	BR57	£60	Wall mounting kit
s	FC04	£41	Filter Cartridge
S	DP10	£14	Descaler powder

Manual Fill Water Boilers

- Strong construction in mirror stainless steel
- Easy descaling and cleaning
- Simmerstat controlled
- Boil dry protection
- High quality non drip taps



FilterFlow Wall Mounted Automatic Water Boilers

• Sleek cool-to-touch 8mm thick toughened glass fascia

Reliable electonic temperature control system

• Built-in filtration system ensures premium water quality and reduced

FilterFlow wall mounted automatic water boiler							
MODEL	PRICE	GLASS	Н	W	D	POWER	WT
WMB3F/B	£608	Black	418	300	185	3kW	11
WMB3F/W	£608	White	418	300	185	3kW	11
Rapid draw off 3.5			3.5 litres (6.3 pints, 23 cups)				
Output per hou	31 litres	(55 pi	nts, 20)5 cup	s)		

Accessories

М	MODEL P		DESCRIPTION
S	FC02	£41	Filter cartridge
S	DP10	£14	Descaler powder
A	DR72	£153	Drip tray



Manual water boilers							
MODEL	PRICE	Н	W	D	CAPACITY	POWER	WT
LWB2	£263	380	300	300	9 litres (2 gallons)	3kW	7
LWB4	£284	500	300	300	18 litres (4 gallons)	3kW	9
LWB6	£299	500	365	365	27 litres (6 gallons)	3kW	12



